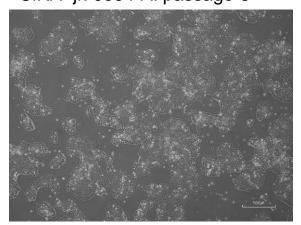
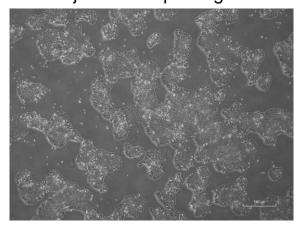
[CiRA-jk-0094] Morphology of iPSC colonies


CiRA -jk-0094-A: passage-3



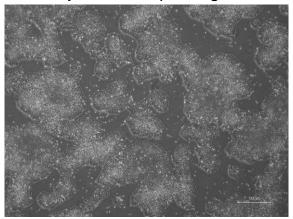
CiRA -jk-0094-B: passage-3



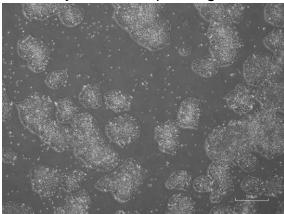
CiRA -jk-0094-C: passage-3



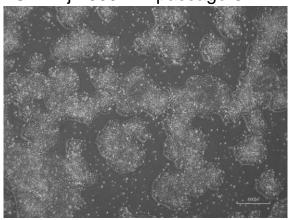
CiRA -jk-0094-D: passage-3



CiRA -jk-0094-E: passage-3



CiRA -jk-0094-F: passage-3



(All images were captured at 4x magnification)



This project was supported by AMED, Japan Agency for Medical Research as a research program of "Construction of comprehensive iPSC library on Japanese healthy donors".